Features/Benefits

- Multi-pole and multi-position
- Positive detent
- Power switching up to 12 AMPS
- Value added capability

Typical Applications

- Small appliances
- Industrial equipment
- Elevators





Specifications

CONTACT RATING: 12 Amps @ 125 V AC; 6 AMPS @ 250 V AC; 1 AMP @ 125 V DC (UL/CSA).

ELECTRICAL LIFE: 10,000 make-and-break cycles at full load.

INSULATION RESISTANCE: $10^9 \Omega$ min.

DIELECTRIC STRENGTH: 1,000 Vrms min. @ sea level.

INDEXING: 45°-one contact models, 8 positions max.; two contact models, 4 positions max.

OPERATING & STORAGE TEMPERATURE: -30°C to 95°C

NOTE: Any models supplied with Q, B or G contact material are RoHS compliant. For the latest information regarding RoHS compliance, please go to: www.ittcannon.com/rohs.

NOTE: Specifications and materials listed above are for switches with standard options. For information on specific and custom switches, consult Customer Service Center.

Materials

HOUSING & BUSHING: 6/6 nylon (UL 94V-2).

ACTUATOR: 6/6 nylon (UL 94V-2).

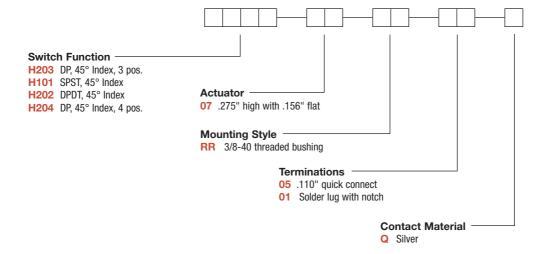
CONTACTS & TERMINALS: Copper, silver plated. CONTACT SPRING: Music wire or stainless steel.

MOUNTING NUT: Steel, zinc plated.

TERMINAL SEAL: Epoxy.

Build-A-Switch

To order, simply select desired option from each category and place in the appropriate box. Available options are shown and described on pages L-46 thru L-47. For additional options not shown in catalog, consult Customer Service Center.





www.ittcannon.com

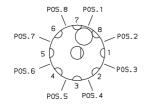
C&K H Series

SWITCH FUNCTION

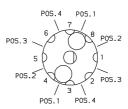
SP MODELS 45° INDEXING						
NO. POLES	MODEL NO.	SWITCH FUNCTION	TERMINALS			
SP	H101	SPST	8-1			

DP MODELS 45° INDEXING						
NO. POLES	MODEL NO.	SWITCH FUNCTION	TERMINALS			
	H202	DPDT	7-8-1, 3-4-5			
DP	H203	3 Position	All Terminals			
	H204	4 Position	All Terminals			

SP MODELS 45° INDEXING SCHEMATIC



DP MODELS 45° INDEXING SCHEMATIC

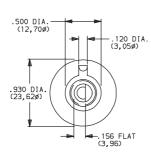


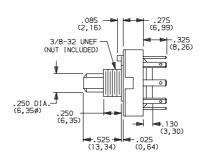
NOTE: Break-before-make contacts. Terminal numbers are molded on bottom of housing. Actuators and contacts are shown in position 1.

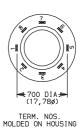
No common terminal is present. Switching function is provided by movable contacts shorting adjacent pairs of stationary contacts.

All models S with all options.








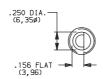


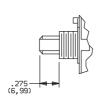
Part number shown: H10107RR05Q

ACTUATOR

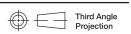


.275" HIGH WITH .156" FLAT









Dimensions are shown: Inch (mm) Specifications and dimensions subject to change

C&K H Series Power ROTA-SLIDE® Rotary Switches

PANEL MOUNTING

MOUNTING STYLE ---

RR 3/8-32 THREADED BUSHING

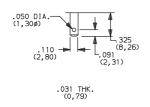
3/8-32 UNEF .130 DI (3,30¢

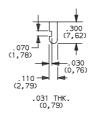
Mounting nut included (part number 175000100).

TERMINATIONS ————

05 SOLDER LUG WITH HOLE

01 SOLDER LUG WITH NOTCH





Not available on models with 90° indexing.

CONTACT MATERIAL

OPTION	RoHS	RoHS	CONTACT AND	RATING	
CODE	COMPLIANT*	COMPATIBLE*	TERMINAL MATERIAL		
Q	YES	YES	SILVER 1	POWER	12 AMPS @ 125 V AC; 6 AMPS @ 250 V AC; 1 AMP @ 125 V DC.

^{*} Note: See Technical Data section of this catalog for RoHS compliant and compatible definition and specifications.

NOTE: Any models supplied with Q contact material are RoHS compliant. For the latest information regarding RoHS compliance, please go to: www.ittcannon.com/rohs.

All models • **9** • with all options.



¹ CONTACTS & TERMINALS: Copper, silver plated.